## fffffLumencia

Multi-Unit Residential Lighting

Job Name:

Type:

Part #:

Notes:

### **Discontinued 07/2023**

#### LLR-16-HO

#### MR-16 REMOTE CAPABLE THERMOPLASTIC EMERGENCY UNIT

STANDARD

OPTIONAL



#### ILLUMINATION

- Two fully adjustable 5.0 watt, MR-16 halogen lamp heads standard.
- High performance MR16 halogen lamps with smooth metallized reflector and glass lens for optimal light distribution.

#### ELECTRICAL

- Dual 120/277 voltage.
- Charge rate/power "ON" LED indicator light and push-to-test switch for mandated code compliance testing.
- LVD (low voltage disconnect) prevents battery from deep discharge.
- 6V maintenance-free, rechargeable sealed lead acid battery.
- Offers 10W of remote capacity (6V DC output) when using standard 5W halogen lamps and 13W of remote capacity (6V DC output) when using optional 3.3W LED lamps.
- Internal solid-state transfer switch automatically connects the internal battery to lamp heads for minimum 90-minute emergency illumination.
- Fully automatic solid-state, two rate charger initiates battery charging to recharge a discharged battery in 24 hours.

#### MOUNTING

- Universal knockout pattern on back plate for wall mount. Snaps into place making internal electrical connections.
- Knockout for conduit applications.



LEDIIU

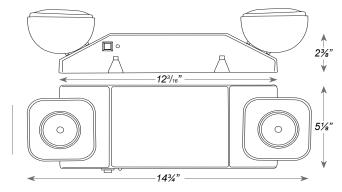
#### OPTIONS

- SDT: Self-diagnostic feature performs monthly, biannual, and annual tests to ensure reliable operation and meets electrical and life safety codes.
- USA: Substantial transformation assembly in the U.S. complies with "Assembled in the USA" under the Buy American Act.
- LED: 3.3W high performance MR-16 base LED lamps for increased center-to-center spacing.
- PLED: 5.0W high performance MR-16 base LED lamps for premium center-to-center spacing

#### WARRANTY / LISTING

- Five year warranty on all electronics and housing. Battery prorated for two years.
- Meets UL924, NFPA 101 Life Safety Code, NEC, OSHA, Local and State Codes.
- UL Listed for damp locations (20°C 40°C).

#### DIMENSIONS



#### ORDERING INFORMATION

MODEL	HOUSING	COLOR		OPTIONS					
LLR-16-HO	(blank)	White	SDT	Self-Diagnostics					
	В	Black	USA	USA Assembled In USA					
			LED	3.3W High Lumen White LED Lamps <sup>1</sup>					
			PLED	5.0W High Lumen White LED Lamps					

## 

Multi-Unit Residential Lighting

Job Name:		

Type:

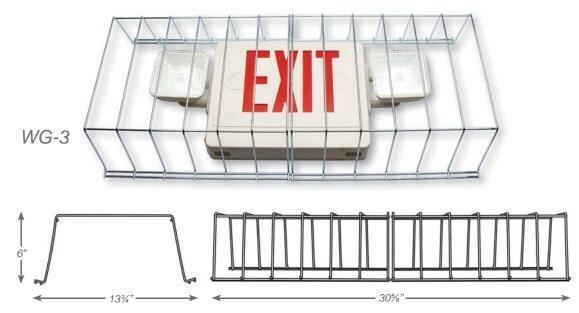
Part #:

Notes:

### WIRE GUARDS

#### WIRE GUARD

- Durable 9-gauge steel construction.
- Mounting hardware provided for easy field installation.



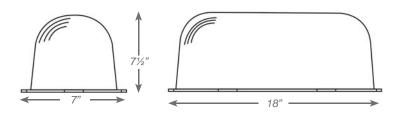
### VANDAL SHIELDS

#### **HOUSING / MOUNTING**

- High-impact resistant polycarbonate material.
- Mounting hardware provided for easy installation in the field.







## 

Multi-Unit Residential Lighting

Job Name:

Type:

<u>Part #:</u>

Notes:

DIMENSIONS

#### LED INDOOR THERMOPLASTIC REMOTE HEAD

#### ILLUMINATION

- Long lasting, efficient, ultra bright white LED lamp heads.
- 1.0 watt (8 LEDs x 0.125 watt) per head.
- High performance chrome-plated metalized reflector and plastic lens for optimal light distribution.
- Adjustable LED lamp heads provide optimal center-tocenter spacing.
- Optional high lumen heads are 1.5 watts (12 LEDs x 0.125 watt per head) and provide increased center-to-center spacing.

#### ELECTRICAL

• Powered from low voltage power source with low voltage wiring (not provided).

#### MOUNTING

- Universal mounting adapter plate included. Mounts to single-gang switch box.
- Distance of maximum run is determined by system voltage, wire gauge and total maximum wattage on the run.
- Suitable for wall or ceiling mount.

#### HOUSING

• Injection-molded, engineering grade, 5VA flame retardant, high-impact resistant, thermoplastic in white or black finish.

#### WARRANTY/LISTING

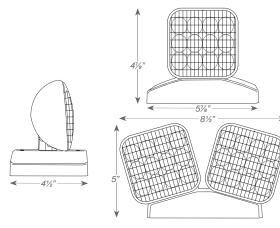
- Five year warranty.
- UL Listed with approved products.
- Meets UL924, NFPA 101 Life Safety Code, NEC, OSHA, Local and State Codes.

#### **ORDERING INFORMATION**

NOTE 1: SDT version of the LLR-16-HO does not allow for the use of remote heads. NOTE 2: LLR-16-HO offer 10 watts of remote power with halogen heads and 13 watts of remote prower with led heads: choose remote heads accordingly

RHLED 1 Single Head (blank) For Standard MV For Use With (blank) Gray (blank) 8 LEDs 1W   1 Wattage rating stated per head. 2 Double Head (blank) For Standard MV For Use With 3.6V, 6V, 9.6V & 12V DC Power Black HL 12 LEDs 1.5W		MODEL No. of HEADS		OPTIONS			VOLTAGE	COLOR				
SDT FOR Source Fixtures With A Self-Diagnostic	<sup>1</sup> Wattage rating	RHLED	1 2	0	,	Non-Self- Diagnostic For Use With Fixtures With A	MV	3.6V, 6V, 9.6V &	` '	,	`	





Reference individual unit equipment specification sheets for remote load capacity availability.

# Multi-Unit Residential Lighting

Job Name:

Type:

Part #:

Notes:

#### LED OUTDOOR POLYCARBONATE /DIE-CAST REMOTE HEAD

#### ILLUMINATION

- Long lasting, efficient, ultra bright white LED lamp heads.
- 1.0 watt (8 LEDs x 0.125 watt) per head.
- High performance chrome-plated metalized reflector and plastic lens for optimal light distribution.
- Adjustable LED lamp heads provide optimal centerto-center spacing.
- Optional high lumen heads are 1.5 watts (12 LEDs x 0.125 watt per head) and provide increased centertocenter spacing.

#### ELECTRICAL

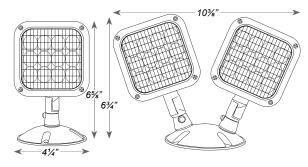
• Powered from low voltage power source with low voltage wiring (not provided).

#### MOUNTING

- Universal mounting adapter plate included. Mounts to single-gang switch box.
- Distance of maximum run is determined by system voltage, wire gauge and total maximum wattage on the run.
- Suitable for wall or ceiling mount.



#### DIMENSIONS



#### HOUSING

- Available in both engineering grade, high-impact resistant polycarbonate or premium grade die-cast aluminum housing.
- Sealed and gasketed in standard gray or black finish.

#### WARRANTY/LISTING

- · Five year warranty.
- UL Listed.
- Meets UL924, NFPA 101 Life Safety Code, NEC, OSHA, Local and State Codes.

#### **ORDERING INFORMATION**

NOTE 1: SDT version of the LLR-16-HO does not allow for the use of remote heads. NOTE 2: LLR-16-HO offer 10 watts of remote power with halogen heads and 13 watts of remote prower with led heads: choose remote heads accordingly

MODEL	No. of HEADS		OPTIONS		HOUSING		VOLTAGE		COLOR		LAMP TYPE <sup>1</sup>	
RHLED	1	Single Head	(blank) F	For Standard	PWP	Polycarbonate	MV	For Use With	(blank)	Gray	(blank)	8 LEDs 1W
	2	Double Head	SDT	Non-Self- Diagnostic For Use With Fixtures With A Self-Diagnostic Option	WP	Die-Cast		3.6V, 6V, 9.6V & 12V DC Power Source	В	Black	HL	12 LEDs 1.5W

2019.09